

FACTSHEETS: The Common Agricultural Policy

Number of interviews: 26.713 Number of interviews: 1.048

EU27

PT

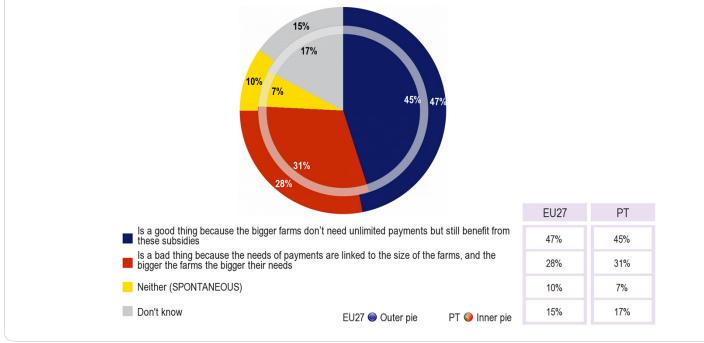
Fieldwork: 06/05-26/05/2011 Fieldwork: 07/05-22/05/2011



1. Direct payments to EU farmers

Methodology: face-to-face

QE1. Thinking about the idea of setting an upper limit on the level of direct payments which EU farmers receive from the CAP, which of the following statements comes closest to your view? Putting an upper limit on the direct payments...



QE2. Certain farming practices are considered to be better for the environment. Thinking about how direct payments given to EU farmers might be based on further actions taken by these farmers to protect the environment, which of the following statements comes closest to your view?





FACTSHEETS: The Common Agricultural Policy

Number of interviews: 26.713 Number of interviews: 1.048

EU27

PT

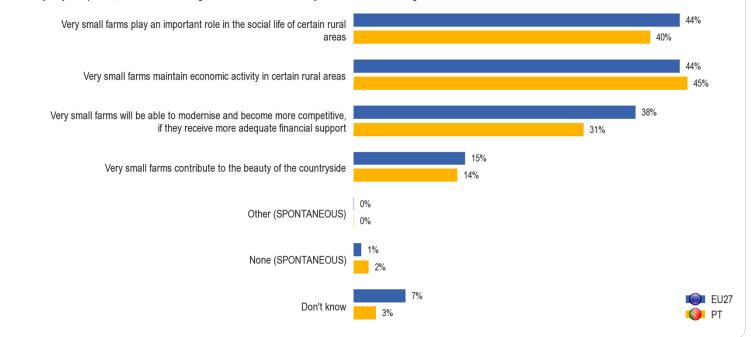
Fieldwork: 06/05-26/05/2011 Fieldwork: 07/05-22/05/2011



Methodology: face-to-face

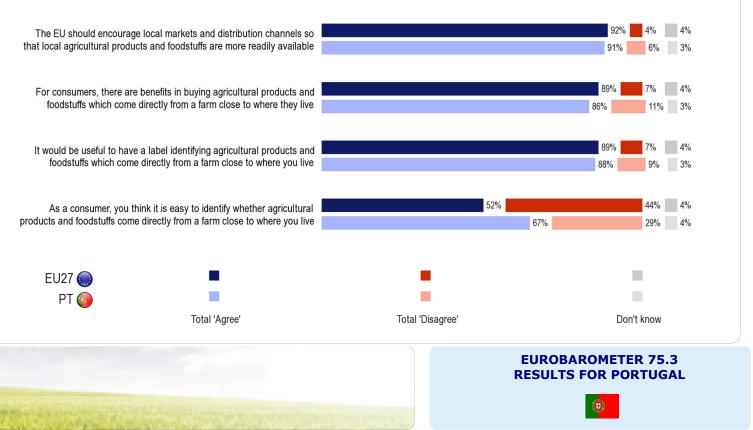
1. Direct payments to EU farmers

QE3. The EU is considering simplifying CAP rules (the Common Agricultural and rural development Policy rules) so that very small farms can access EU public support more easily. In your opinion, which of the following reasons would be the best justification for this change?



2. Local and mountain products: awareness and identification

QE4. Please tell me to what extent you agree or disagree with each of the following statements regarding local agricultural products and foodstuffs.





Number of interviews:

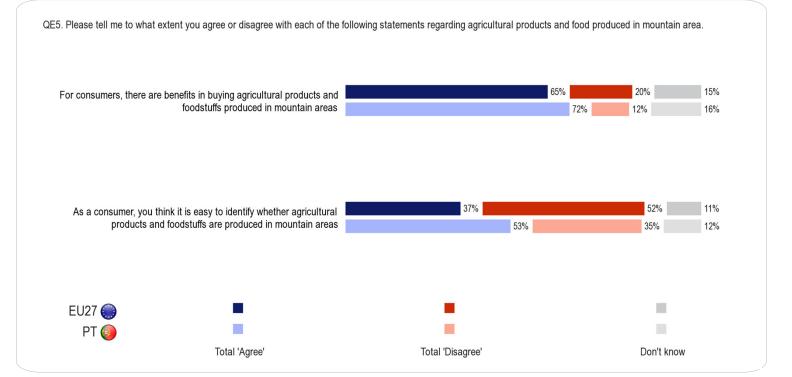
1.048

06/05-26/05/2011 Fieldwork: 07/05-22/05/2011



Methodology: face-to-face

2. Local and mountain products: awareness and identification



QE4.1. Please tell me to what extent you agree or disagree with each of the following statements regarding local agricultural products and foodstuffs.

PT

The EU should encourage local markets and distribution channels so that local agricultural products and foodstuffs are more readily available

Total 'Agree'		()	
C C	EU27	PT	
TOTAL	92%	91%	
1			
Age			
15-24	91%	91%	
25-39	93%	95%	
40-54	94%	92%	
55 +	92%	87%	
			
Education (End of)			
15-	91%	91%	
16-19	93%	91%	
20+	93%	95%	
Still studying	90%	94%	
Subjective urbanisation			
Rural village	94%	94%	
Small/mid size town	92%	90%	
Large town	91%	90%	
Socio-demographic breakdown			

R. M. W.S.

QE5.1. Please tell me to what extent you agree or disagree with each of the following statements regarding agricultural products and food produced in mountain area.

For consumers, there are benefits in buying agricultural products and foodstuffs produced in mountain areas

Total 'Agree'	() EU27	PT		
TOTAL	65%	72%		
1				
Age				
15-24	65%	76%		
25-39	66%	76%		
40-54	66%	72%		
55 +	65%	67%		
«				
Education (End of)				
15-	67%	72%		
16-19	66%	73%		
20+	63%	76%		
Still studying	64%	77%		
Subjective urbanisation				
Rural village	66%	65%		
Small/mid size town	66%	75%		
Large town	64%	76%		
Socio-demographic breakdown				

EUROBAROMETER 75.3 RESULTS FOR PORTUGAL



Methodology: face-to-face

3. Transparency concerning the beneficiaries of CAP payments



he names of the beneficiaries and the xact amount they receive from the EU should be publicly available	EU27	آن PT
TOTAL	62%	68%
Ŵŵ		
Gender		
Male	65%	69%
Female	59%	66%
لدندا		
Age		
15-24	55%	61%
25-39	61%	70%
40-54	64%	74%
55 +	63%	65%
Education (End of)		
15-	63%	71%
16-19	62%	73%
20+	64%	65%
Still studying	55%	49%

Buchkerry

QE6.2. Which of these opinions comes closest to what you think?

The names of the beneficiaries and the exact amount they receive from the EU should not be publicly available	eu27	ø) PT		
TOTAL	22%	19%		
Ř.				
Gender				
Male	21%	19%		
Female	23%	19%		
Age				
15-24	27%	21%		
25-39	24%	21%		
40-54	21%	17%		
55 +	19%	17%		
Education (End of)				
15-	19%	16%		
16-19	22%	19%		
20+	23%	26%		
Still studying	27%	28%		
Socio-demographic breakdown				

EUROBAROMETER 75.3 RESULTS FOR PORTUGAL